



Revised September, 2023



Acknowledgement

-



SCHOOL CONTEXT

Learning Goals

[Redacted text block containing multiple lines of obscured content]

INTELLECTUAL GOALS

To improve in literacy, we will work on the following understandings/skills during staff meetings and professional development:



Areas to Grow:

To improve grade-to-grade transitions:

AREAS TO CELEBRATE:

Goal 2:

SCHOOL RESULTS ANALYSIS:

Areas to Grow:

Areas to Celebrate:

Wellbeing Goal

HUMAN & SOCIAL DEVELOPMENT

) HVH

DS- GH UVa°fðÁFyiDQ;VHOLHV→@ WHUDQU WKXGHQVWVKXVH RI RHOLHV LG- GH UVa°eÁxBXD@0 GR BXOOLLRQ

DSOLHV LGQH 6DF

DSWSWI(DQXGHQWV XDV

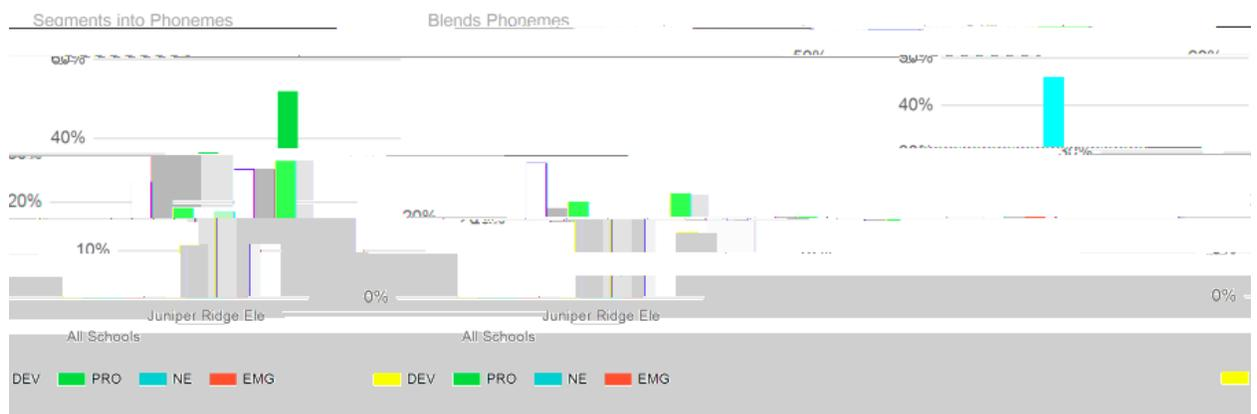
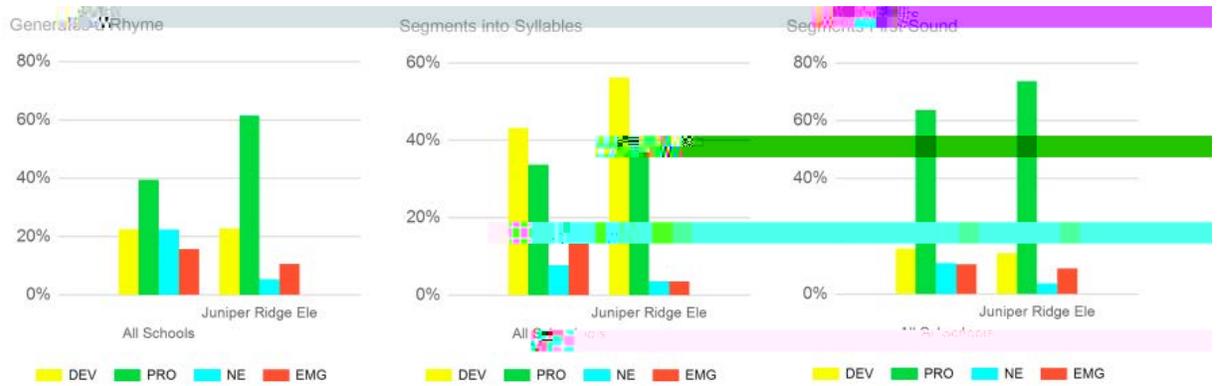
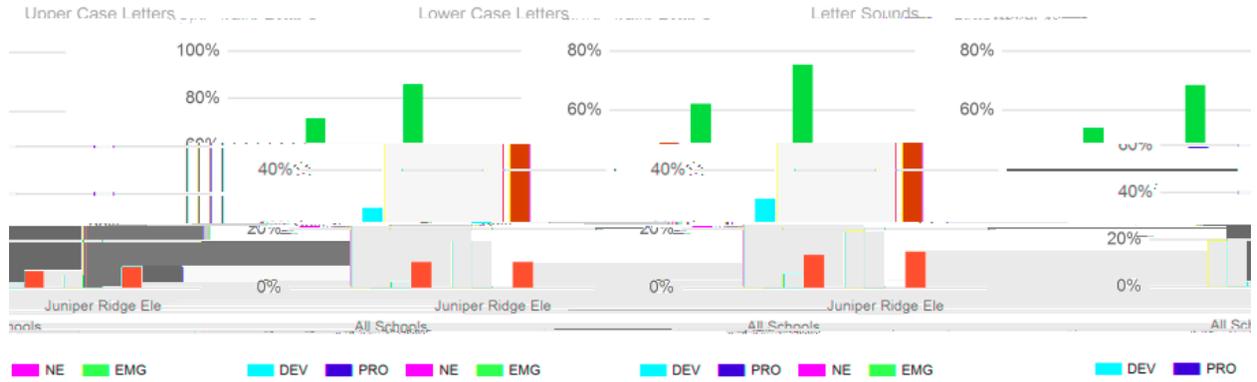
AREAS TO CELEBRATE:

AREAS TO GROW:

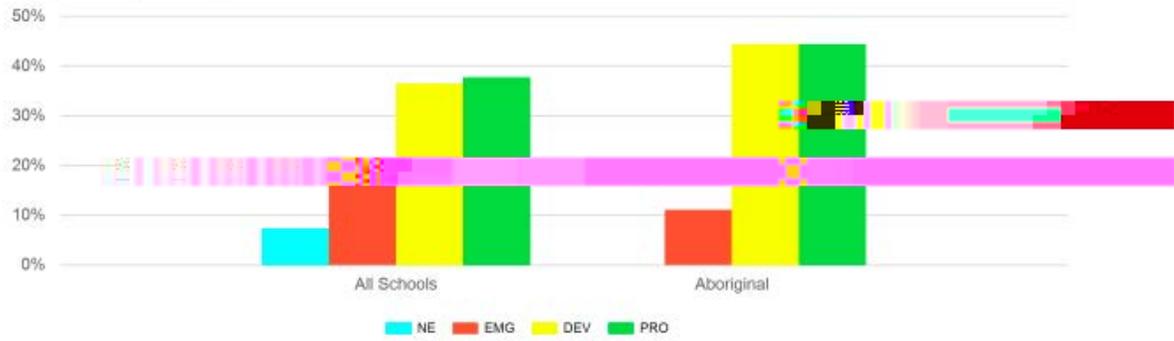
SCHOOL STRATEGIES:

DATA APPENDIX

LITERACY



Kindergarten Survey - K Survey Fall

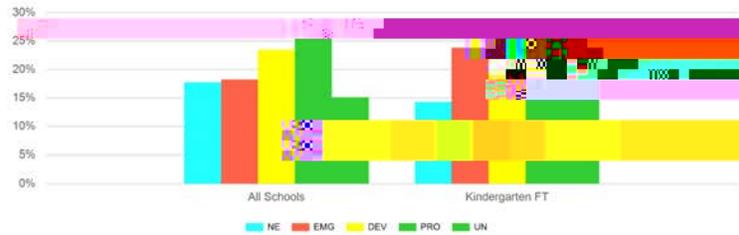


Kindergarten Survey - K Survey Fall

	All Schools	Aboriginal
NE	7.38%	
EMG	18.44%	11.11%
DEV	36.44%	44.44%
PRO	37.74%	44.44%

Leadership Report

Kindergarten Survey - K Survey Spring

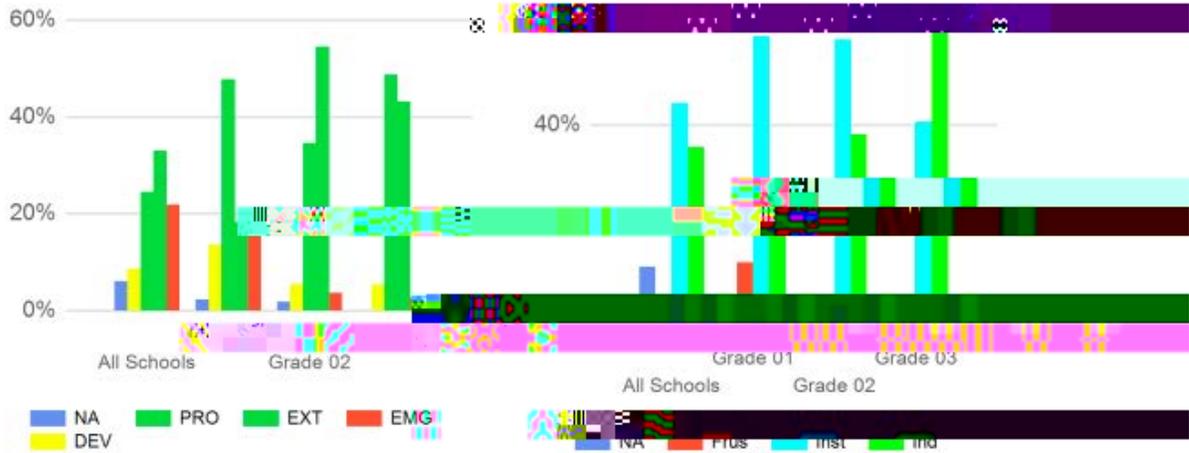


Kindergarten Survey - K Survey Spring

	All Schools	Kindergarten FT
NE	17.71%	14.29%
EMG	18.23%	23.81%
DEV	25.52%	23.81%
PRO	15.10%	19.05%
UN		

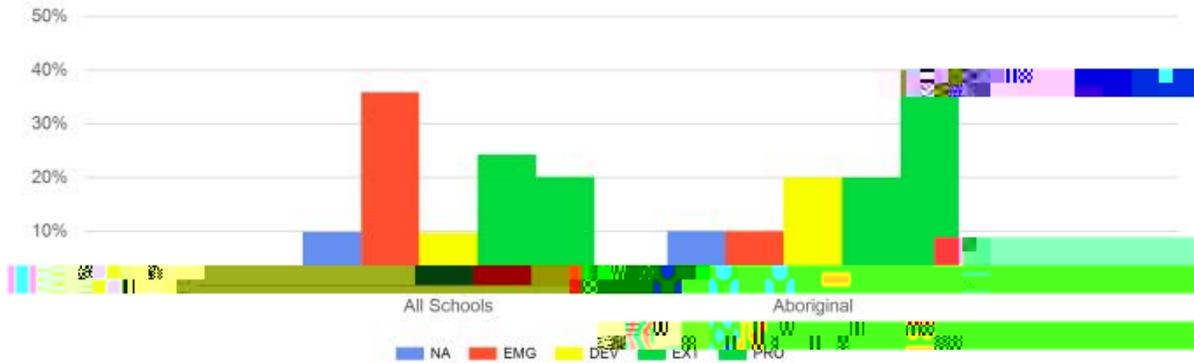
Primary Reading Assessment - PRA June

DRA Level



	Performance	All Schools	Grade 01	Grade 02	Grade 03
DRA Level	NA	437 6.08%	2 2.27%	1 1.82%	
	DEV	307 8.54%	6 13.64%		5 5.41%
	PRO	887 24.51%	21 47.73%	19 34.55%	18 48.65%
	EXT	1184 32.93%	8 18.18%	30 54.55%	16 43.24%
	EMG	786 21.86%	11 24.44%	2 3.64%	
Accuracy	NA	460 12.80%	1 2.27%	3 5.45%	
	Frus	262 7.29%	6 13.64%		
	Inst	1587 44.16%	25 56.82%	31 56.36%	15 40.54%
	Ind	1285 35.75%	12 27.27%	21 38.18%	22 59.46%

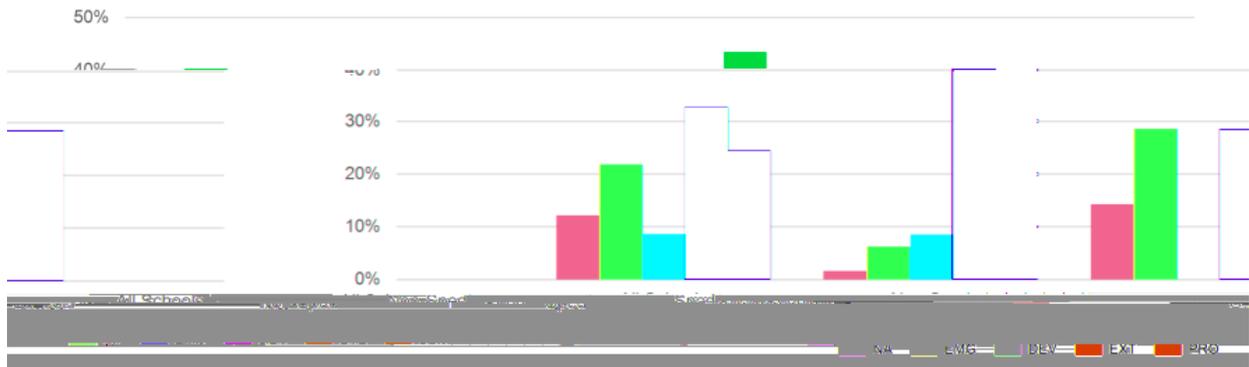
Primary Reading Assessment - PRA June



Primary Reading Assessment - PRA June

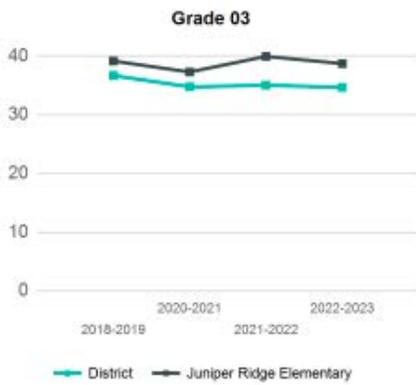
	All Schools	Aboriginal
NA	9.91%	10.00%
EMG	35.91%	10.00%
DEV	9.75%	20.00%
EXT	24.30%	20.00%

Primary Reading Assessment - PRA June



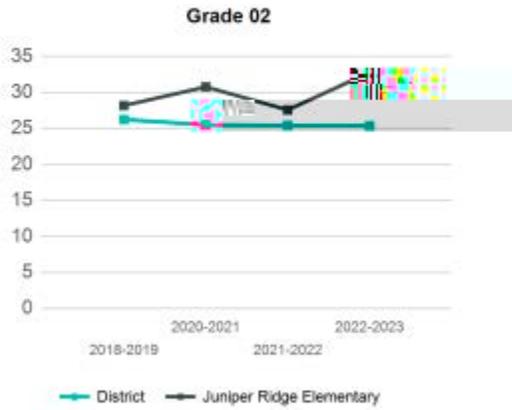
Achievement Trend per Grade

PRA - PRA June - DRA



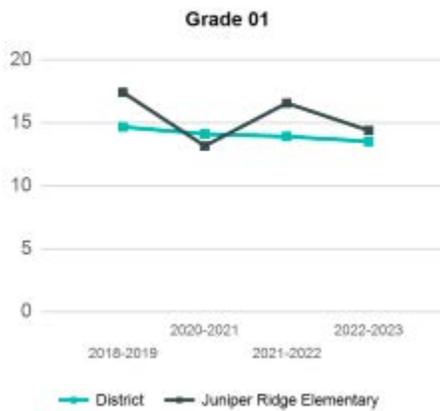
Achievement Trend per Grade

PRA - PRA June - DRA Level



Achievement Trend per Grade

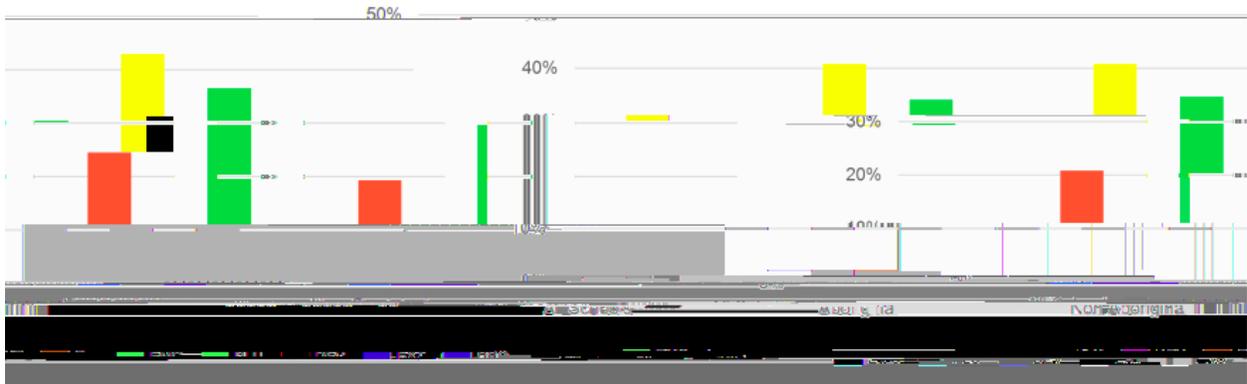
PRA - PRA June - DRA Level



Nonfiction Reading Assessment - NFRA FALL

	All Schools	Grade 04	Grade 05	Grade 06	Grade 07
EMG	20.54%	21.43%	13.89%	26.13%	17.39%
PLU	2.57%				
DEV	41.39%	41.64%	41.67%	42.34%	43.48%
EXT	1.45%	1.79%	1.85%		
PRO	34.04%	32.14%			39.13%

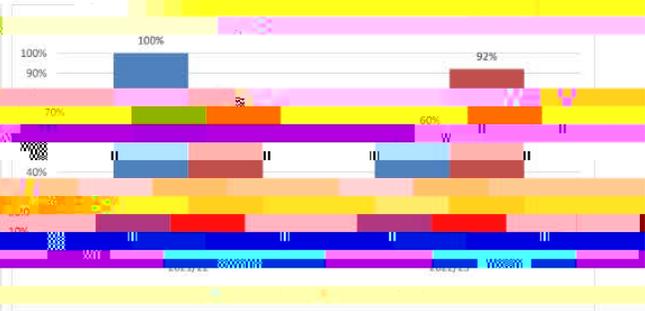
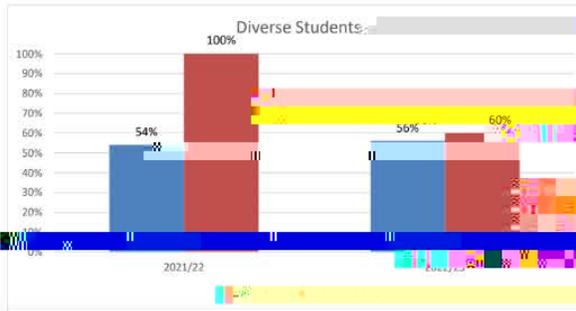
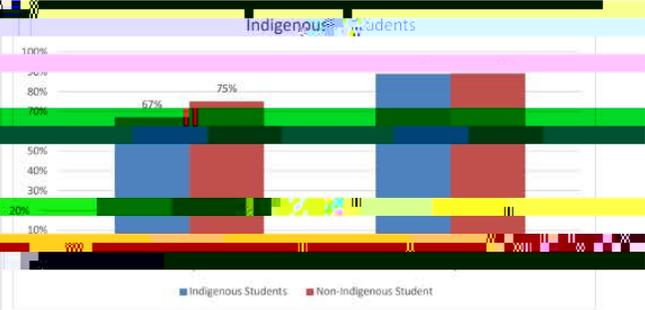
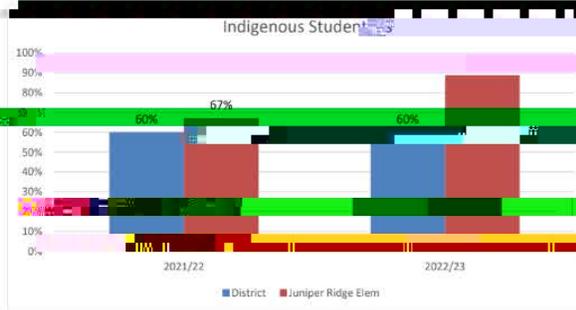
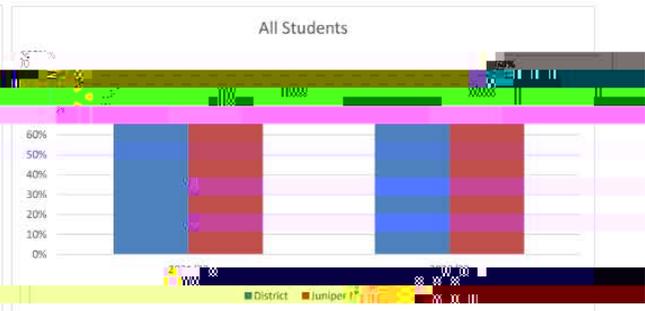
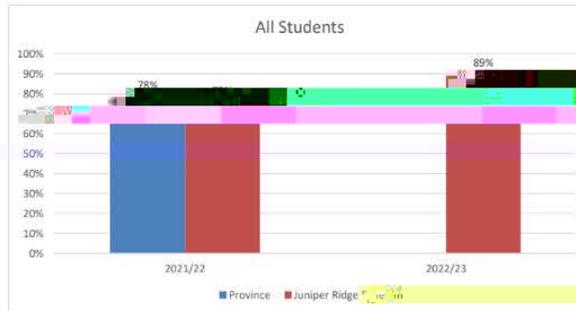
Nonfiction Reading Assessment - NFRA FALL



Nonfiction Reading Assessment - NFRA FALL



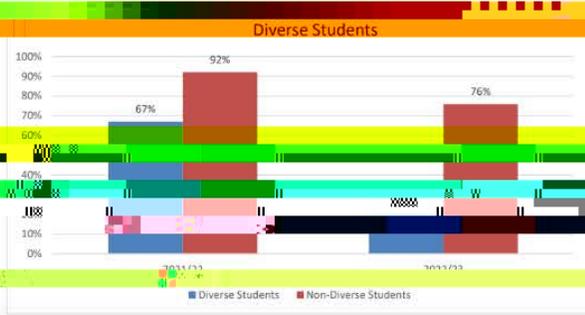
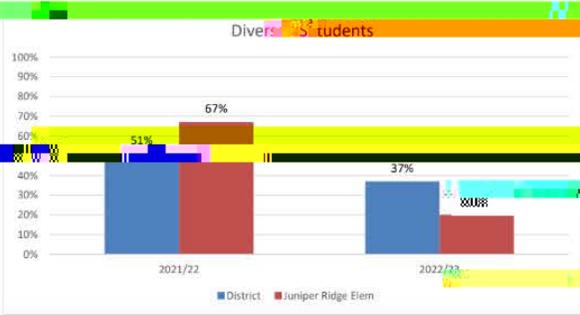
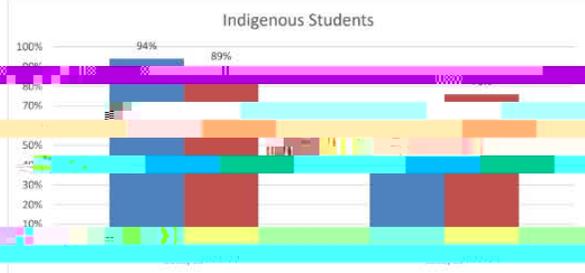
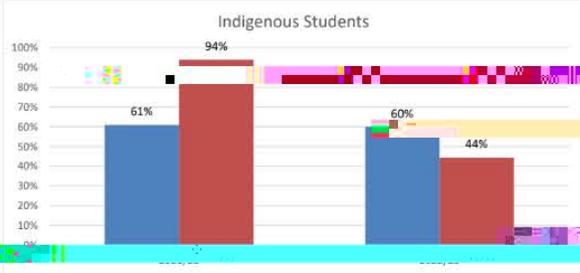
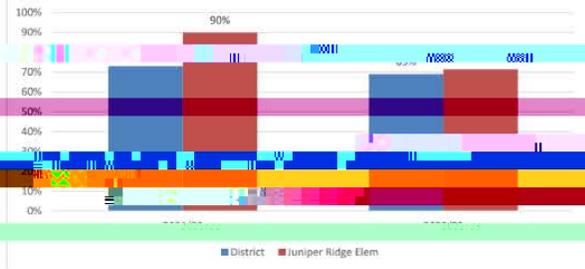
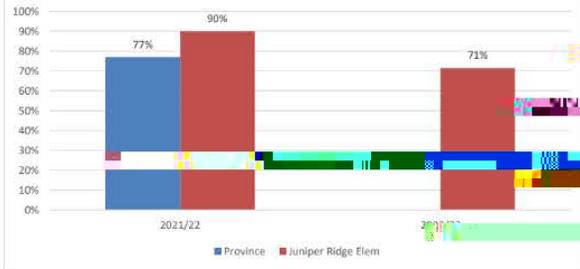
	All Schools	Original	Aboriginal
EMG	20.82%	24.49%	19.28%
PLU	2.05%		
DEV	40.89%	40.82%	42.97%
EXT	2.17%		1.20%
PRO	34.07%	34.69%	36.55%

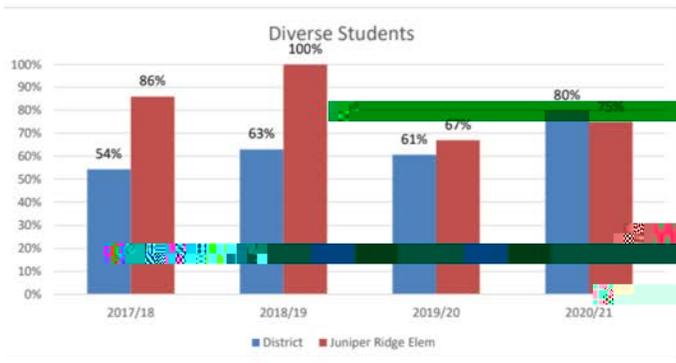
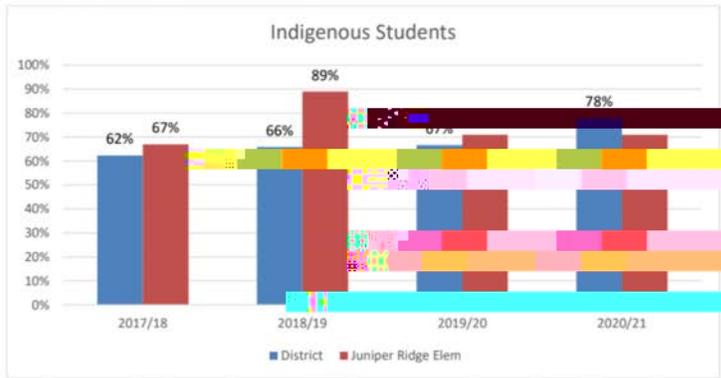
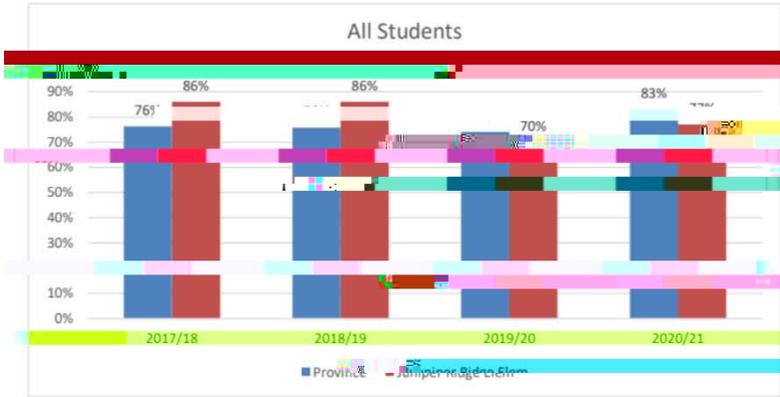
Foundation Assessment

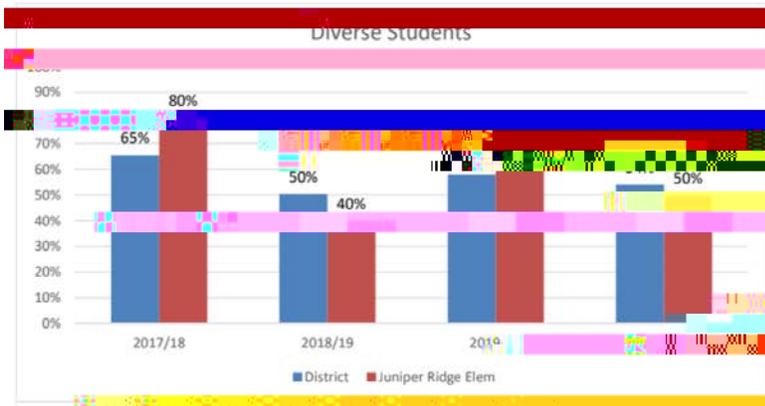
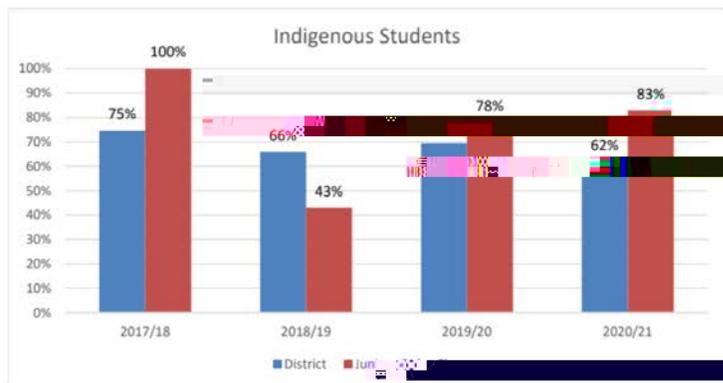
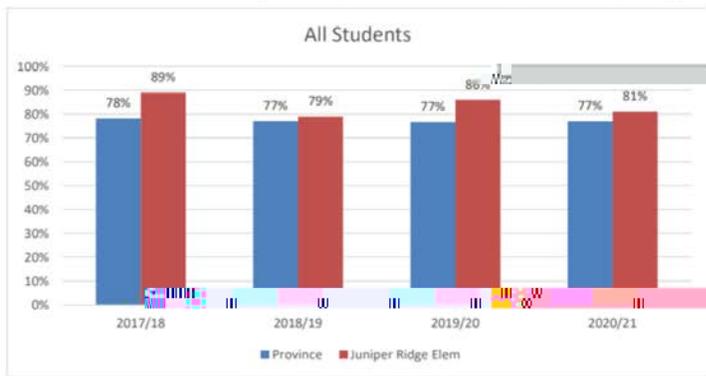


Foundation Skills Assessment (FSA)

(Portion of)







NUMERACY



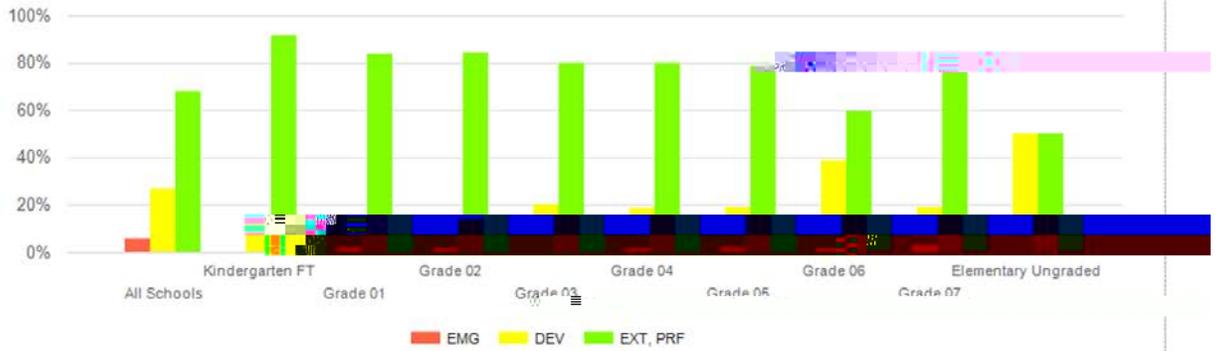
Juniper Ridge Elementary School

Foundation Skills Assessment (FSA)

Grade and Category	School	District	School compared to District	School Trend	District Trend	School Trend Compared to District Trend
	2022-23	2022-23				
Gr 4 Literacy	71%	69%	2%	81%	71%	10%
Gr 4 Numeracy	60%	63%	-3%	79%	67%	13%
Gr 7 Literacy	71%	69%	2%	81%	71%	10%
Gr 7 Numeracy	60%	62%	-2%	79%	63%	9%

Leadership Report

Mathematics - MA



Mathematics - MA

	All Schools	Kindergarten FT	Grade 01	Grade 02	Grade 03	Grade 04	Grade 05	Grade 06	Grade 07	Elementary Ungraded
EMG	5.53%		2.04%	1.75%		1.69%	1.92%	1.75%	2.94%	
DEV										
EXT, PRF	67.78%	91.80%	83.67%	84.21%	80.00%	79.66%	78.85%	59.65%	77.94%	50.00%

District Numeracy Assessment - DNA Pre

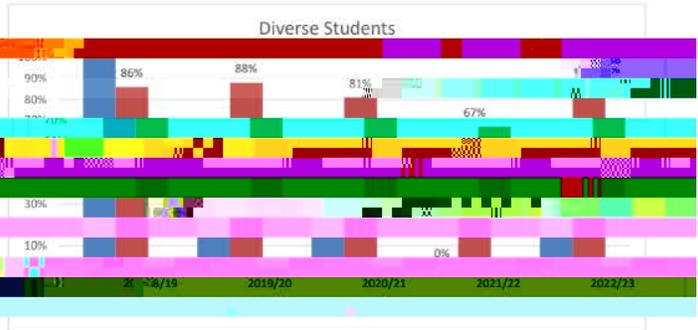
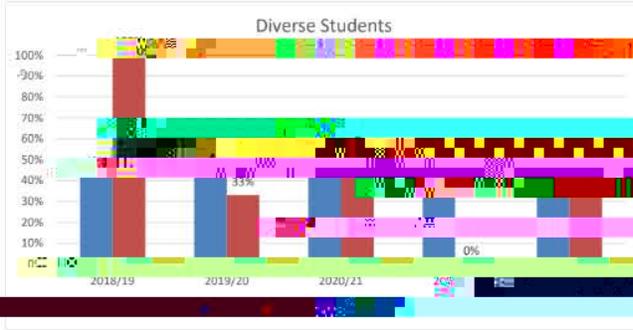
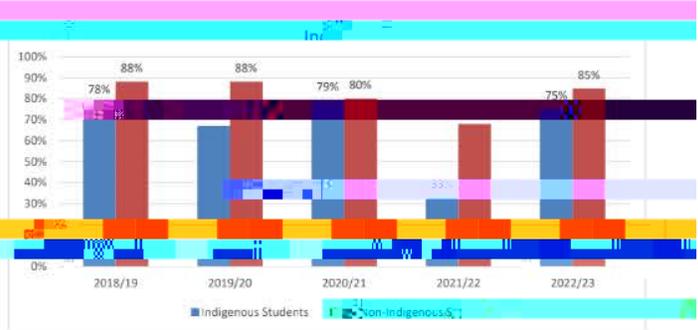
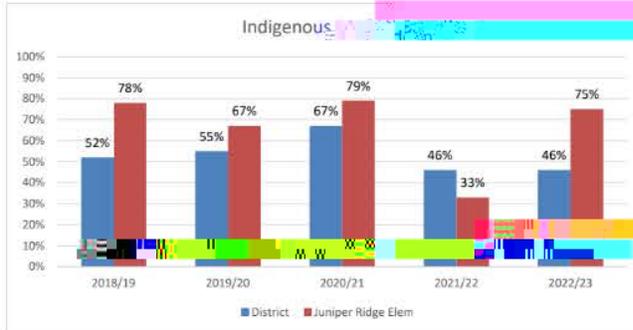
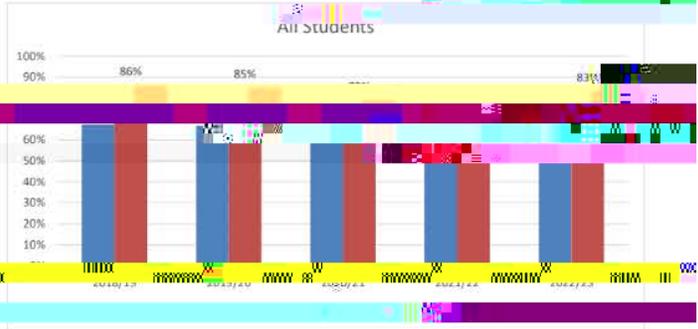
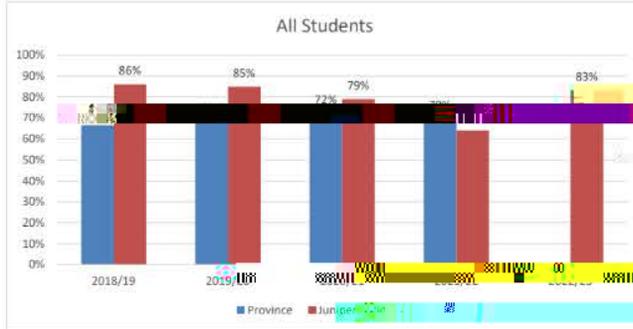


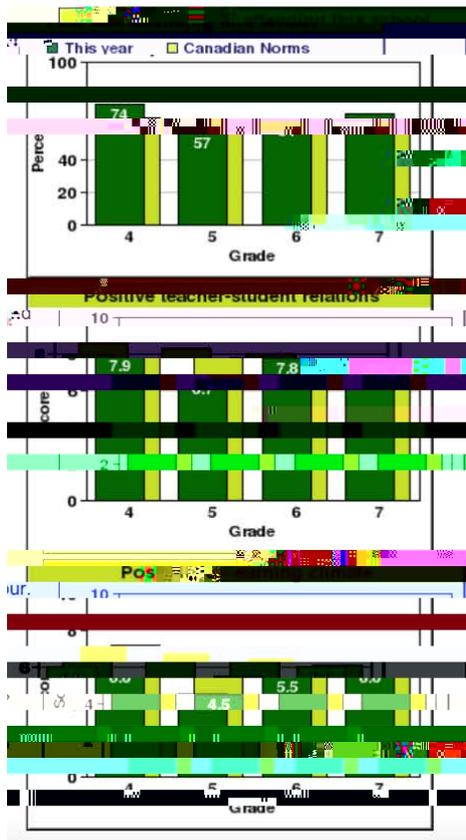
District Numeracy Assessment - DNA Pre

	All Schools	Grade 03	Grade 06
EMG	28.77%	28.13%	33.33%
NR	4.11%	1.56%	22.22%
PLU	1.37%		11.11%
DEV	42.47%	43.75%	33.33%
EXT	1.37%	1.56%	
PRO	21.92%	25.00%	

Foundation Skills Assessment (FSA) Numeracy - Grade 4

(Portion of Grade 4 resident writers 'On Track' or 'Exceeding' or 'Met' or 'Approaching' or 'Below Expectations' or 'Not at All Proficient')

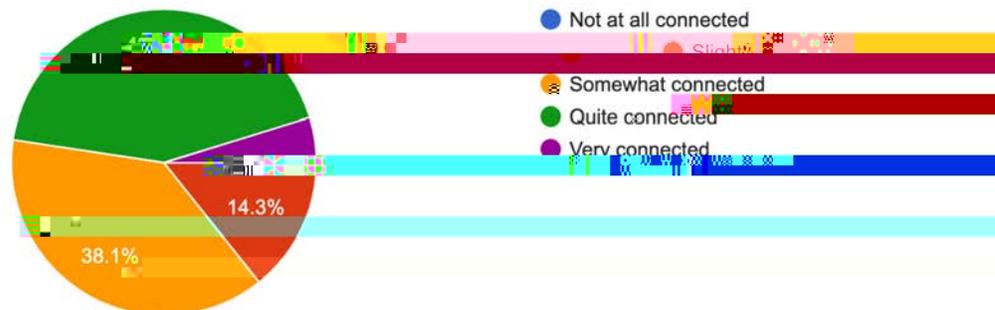




STAFF WELLBEING SURVEY

How connected do you feel to the other adults at our school?

21 responses



Overall, how much do you feel like you belong at our school?

20 responses

